How to use Handy Tasks



This feature is available starting from Handy Macros 1.11.0.

- Create a new task list
- Add Handy Tasks in the page view mode
- Track and filter Handy Tasks
- See Handy Tasks in the Task Report macro
- Disable Handy Tasks

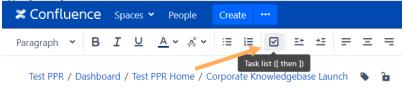
About the feature

The Handy Tasks feature is an **augmentation for Confluence** (you don't need to add any macros to use it). It allows you to view the progress on tasks and to quickly add new tasks to the list without opening the editor. Handy Tasks feature automatically works with existing lists that contain two or more tasks.

The Handy Tasks features allows you to rapidly filter your tasks within the pre-defined list. It is enabled by default and does not require additional configuration from you.

How to create a new task list

- 1. Edit the page where you want to add a task list.
- 2. Type '[' then ']' or click the Task List icon on the editor toolbar.

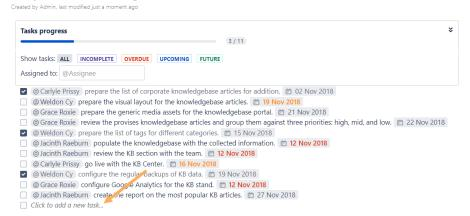


- 3. Add two or more tasks to make Handy Tasks work.
- 4. Save the page.

How to add new tasks to the list

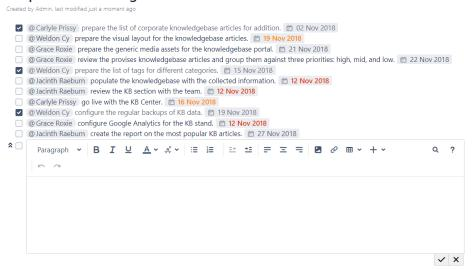
1. Under the task list, locate the Click to add a new task line and click it.

Corporate Knowledgebase Launch



2. Enter the task into the opened editor.

Corporate Knowledgebase Launch



How to see task statistics and filter tasks

Hover over your task list, then click the **Show the panel** icon.

Created by Admin, last modified just a moment ago

Corporate Knowledgebase Launch

② Carlyle Prissy prepare the list of corporate knowledgebase articles for addition.
② 2 Nov 2018

③ Weldon Cy prepare the visual layout for the knowledgebase articles.
③ 19 Nov 2018

③ Grace Roxie prepare the generic media assets for the knowledgebase portal.
② 21 Nov 2018

③ Grace Roxie review the provises knowledgebase articles and group them against three priorities: high, mid, and low.
② 22 Nov 2018

② Weldon Cy prepare the list of tags for different categories.
③ 15 Nov 2018

③ Jacinth Raeburn populate the knowledgebase with the collected information.
⑤ 12 Nov 2018

Show the panel ssy go live with the KB Center.
⑤ 16 Nov 2018

③ Grace Roxie configure Google Analytics for the KB stand.
⑥ 12 Nov 2018

③ Jacinth Raeburn create the report on the most popular KB articles.
⑥ 27 Nov 2018

To filter tasks within the list, select the status type or start typing a username.

Corporate Knowledgebase Launch

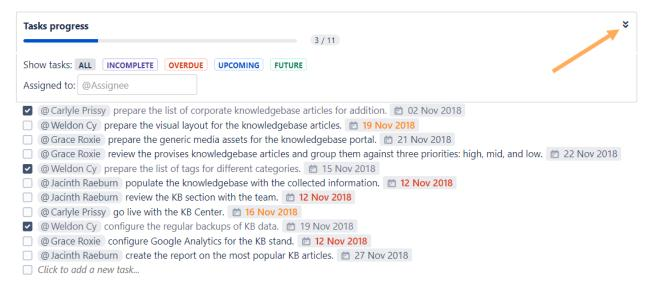
Created by Admin, last modified just a moment ago

Tasks progress 3/11
Show tasks: ALL INCOMPLETE OVERDUE UPCOMING FUTURE Assigned to: @Assignee
 ② Carlyle Prissy prepare the list of corporate knowledgebase articles for addition.
 @ Jacinth Raeburn create the report on the most popular KB articles. Click to add a new task

To hide the panel, click the Hide the panel icon.

Corporate Knowledgebase Launch

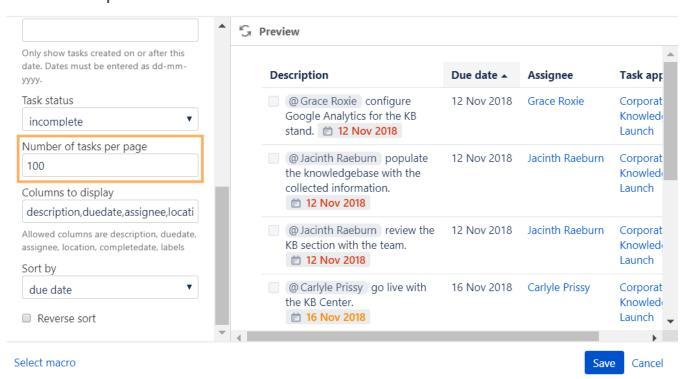
Created by Admin, last modified just a moment ago



How to set the number of tasks per page in the Task Report macro

When the Handy Tasks macro enabled the limit on the number of tasks per page in the Task Report macro (10, 20 or 40 tasks) is removed. You can set the number manually.

Edit 'Task report' Macro



How to disable Handy Tasks for the user

You can disable the Handy Tasks macro if you do not need it:

- 1. Navigate to Profile > Settings > Handy Macros > Handy Tools Settings.
- 2. Clear the Enable Handy Tasks box.

