Table Filter and Charts 5.0.0

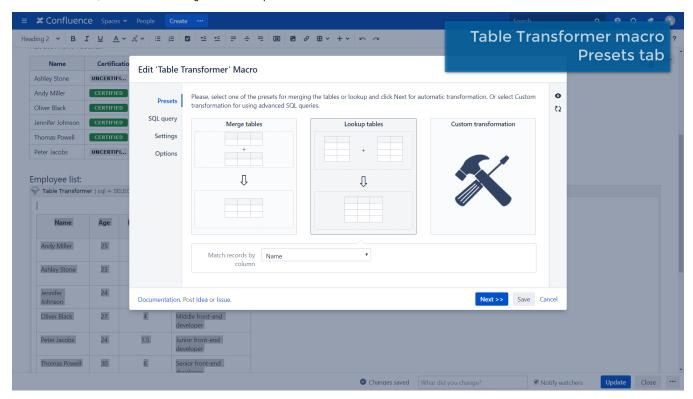
New in this release

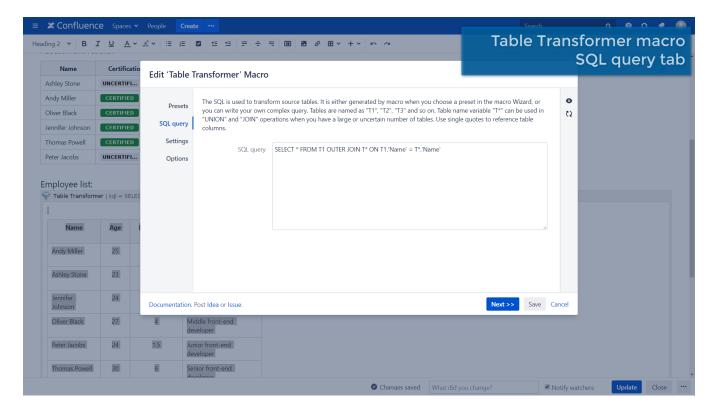
Table Transformer macro is included in the bundle of useful macros for tables processing

Watch the video

The macro provides the ability to create a new table based on multiple tables in a few seconds:

- merge multiple tables (join rows from multiple tables to one table) using the default preset
- lookup multiple tables (join columns from multiple tables to one table) using the default preset
- perform any transformations: add complex formulas, match only specific rows (columns) using filtration criteria, output data using If/Then
 constructs, and much more using custom SQL queries





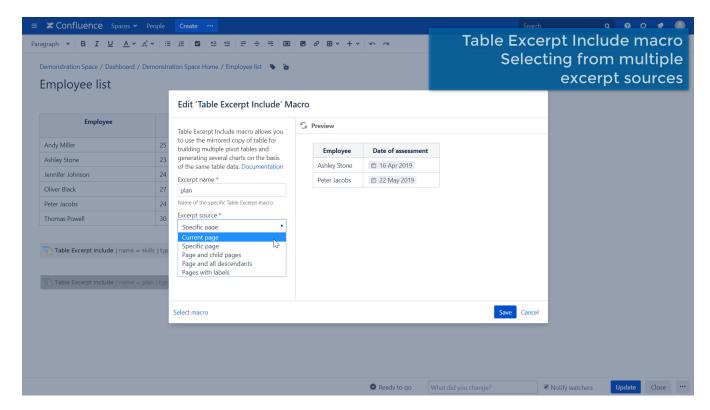
Greatly improved the Table Excerpt Include macro

Watch the video

Table Excerpt Include performs multi-excerpt from various sources:

- from specific pages (new feature)
- from pages with childpages and (or) all descendants (new feature)
- from pages by labels (new feature)
- from the current page

Excerpted tables can be further used for merging (Table Transformer macro), filtration (Table Filter macro), aggregating (Pivot Table macro), visualizing (Chart from Table macro), and any other purposes.



Added support for Confluence Mobile

Filtered tables, created pivot tables, and rendered charts are available for viewing in the Confluence Mobile app and in mobile browsers now.





Chart from Table



Natalie Paramonova

Published in Natalie Paramonova 1 min ago | \(\text{ } 4 min read \)

Product Orders June 2018



Order date / Store	∨ Sum of Subtotal			
	Store #1	Store #2	Store #3	T
5/27/2018	7,824.0	6,224.0	11,722.0	25,770.0



Pivot Table & Chart from Table





Product Orders June 2018

